



## M/Y SENSEI



Length  
**39.00m**  
127.95 ft.



Guests  
**12**























Cabins  
**5**



Crew  
**7**

# M/Y SENSEI

-  Fridge
  -  Kitchen
  -  Shower
  -  Snorkeling gears
  -  Sunbeds
  -  Air Conditioning
  -  Apple TV
  -  E-Foil
  -  Kayaking
  -  Paddle Board
  -  Seabob
  -  Seadoo Seascooter (diving) x 4
  -  Snorkeling Gear
  -  Sound System
  -  Stabilisers at anchor
  -  Stabilisers underway
  -  Television
  -  Tender
  -  Towable water toys
  -  Wifi
- 10 meter Chase Boat





# EXTERIOR DESIGN











# INTERIOR DESIGN











# GALLERY LIFESTYLE



# Specifications



Low rate per day

16 667 €



High rate per day

22 500 €



Summer low rate per week

100 000 €



Summer high rate per week

135 000 €



Winter low rate per week

100 000 €



Winter high rate per week

135 000 €



Builder

Mitsubishi



Year built

1991



Year refit

2022



Length

39.00 m



Guests Cruising

12



Cabins

5

Winter Cruising Area(s)

Italy & Sicily

Summer Cruising Area(s)

French Riviera

Crew

7

Max speed

12 knots

Cruising speed

10.5 knots

Fuel consumption

220 L/Hr

Type of cabins

5 (3 x Double, 2 x Twin)